

# Intelis® 425 Gas Meter

Transforming Gas Metering with Even More Safety

The Intelis 425 Gas Meter is Itron's higher capacity class offering in ultrasonic solid-state metering. Building on its field-proven predecessor, the Intelis Gas Meter, it continues the trend of unparalleled accuracy, reliability, and flexibility. Every meter comes standard with pressure sensing and automatic high-pressure safety shutoff.

Weighing in at only 6.95 pounds, the Intelis 425 Gas Meter is the most compact and lightweight **500 Class** gas meter available in the North American market. It can be manufactured with either 8 1/4" or 6" center-to-center hub connections, so field retrofits are easily accomplished. The Intelis 425 Gas Meter is equipped with an internal safety shutoff valve on the outlet of every meter. It delivers distributed intelligence to gas metering by providing the ability to self-monitor and shut off the flow of gas during a high-flow or high-pressure incident, independent of operator involvement.

Leveraging Intelis as part of a smart-gas communication platform enables utilities to automatically make intelligent decisions across the gas distribution network, delivering opportunities for operational savings and enhanced customer and employee safety by potentially preventing an explosion.

## **KEY FEATURES**

- » Autonomous high-pressure shutoff
- » High-, low-, and tamper-pressure alarms
- » Autonomous high-flow and hightemperature shutoff
- » High-flow and high-temperature alarms

- » Compact size
- » Integrated safety shutoff valve with a precision seal that meets or exceeds EN16314 gas tightness guidelines
- » Air-detection alarm
- » Embedded radio frequency (RF) communications
- » ±0.5% accuracy at room temperature
- » Highest intrinsic safety rating of UL Class I, Division 1
- » Whisper-quiet operation
- » Hydrogen compatible up to 20%\*

## **ULTRASONIC MEASUREMENT PRINCIPLE**

Ultrasonic meters are state-of-the-art technology and have been around for many decades, dating back to their introduction in the 1960s and commercial applications in the 1970s in Japan. The success of Intelis has been realized in the North American market, with Itron reaching its one millionth shipment in March 2023.

The Time of Flight single-path measurement method used in ultrasonic meters is simple yet highly effective. It utilizes two transducers, one upstream and one downstream of the gas flow. One transducer emits an ultrasonic signal, while the other senses it. The process is then reversed. The time difference between the ultrasonic signals traveling upstream versus downstream is then measured, allowing for precise gas flow measurements.

#### **INTELIS 425 GAS METER FEATURES**

A safety feature with a high-flow alarm and an integrated shutoff valve that acts similar to an excess flow valve is standard in every Intelis 425 Gas Meter. With a utility-configurable high-flow alarm, a threshold can be set in the meter indicative of an open fuel line downstream of the meter. This high-flow event automatically triggers the shutoff valve to close, potentially preventing an explosion and property damage or even loss of life. This safety feature is a key demonstration of intelligence at the meter and works in both mobile and network mode. It is mandatory to be on site at the meter to re-open the valve to ensure safe conditions.

#### **Pressure Sensing**

The Intelis 425 Gas Meter utilizes meter-inlet pressure readings to evaluate gas pressure against utility pre-set high and low-pressure thresholds. When the high-pressure set point is detected, the meter automatically initiates valve closure within ten seconds of detection and sends a high-pressure alarm. The system is designed to react quickly to dangerous high-pressure events, ensuring that your customer is safe and is not subjected to over pressurization. When the low-pressure set point is detected, the meter initiates an alarm. This can be used in conjunction with other Intelis meters' data to provide utilities with situational awareness, such as determining potential disruptions to gas supply in a given segment of the distribution system.

Pressure data is available for reading when the meter is in network mode.

#### **Tamper Alarms**

In addition to an air-detection alarm, the Intelis 425 Gas Meter features pressure-tamper detection. The meter compares the pressure reading value taken at each pressure recording interval period to a utility-configured pressure-tamper threshold value. If the new pressure reading is equal to or greater than the pressure-tamper threshold, a pressure-tamper started event is added to the meter's event log.

Tamper-pressure alarms are available in both mobile and network mode.

## **Reverse-Flow Detection Alarm**

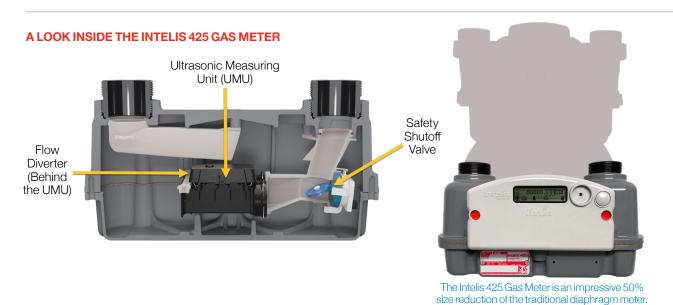
The Intelis 425 Gas Meter is equipped with a reverse-flow detection alarm that determines if gas is flowing from the outlet to inlet, instead of in the standard operating direction. If this occurs, an alarm is logged, providing valuable information on potential tampering.

## **High-Temperature Alarm**

The Intelis 425 Gas Meter also features a high-temperature alarm that can be utilized to notify of potential fire or other dangerous conditions. The valve can be programmed to close upon high-temperature detection, providing an additional layer of safety.

## Flexible RF Reading Options

The Intelis 425 Gas Meter offers the most flexibility in RF reading options of any Itron gas module. It is designed to be read by legacy ChoiceConnect™ handheld and mobile readers and under Itron's OpenWay® Riva™ and Gen™5 Industrial Internet of Things (IIoT) networks. With new features for IoT operation such as firmware download, sub-hourly interval data, and extended data storage, the integrated RF communications offers additional value to customers with solutions of every kind.



## **On-Board Self-Diagnostics**

The Intelis 425 Gas Meter features on-board self-diagnostics, such as monitoring transducer failure, remaining battery capacity, gas temperature, and pressure sensor failure. This ensures that the meter is always performing optimally or alerting utilities of potential issues.

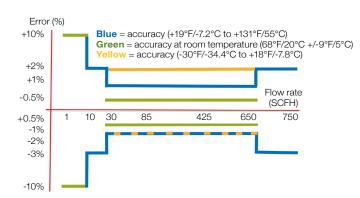
## **Long Battery Life**

Itron continues its long-standing tradition of superb battery life performance. The entire meter package has a 20-year battery life, including the meter, RF communications, and valve when using recommended parameters.

## **Accurate and Reliable**

The accuracy of the Intelis 425 Gas Meter is designed to meet ANSI B109.6 and Measurement Canada PS-G-06 Class 1 and applicable requirements in ANSI B109.2. In addition, the Intelis 425 Gas Meter achieves +/- 0.5% accuracy at room temperature from 30-650 SCFH. There are no moving parts for ultrasonic measurement, therefore the meter is less likely to drift over time. The solid-state design of the Intelis 425 Gas Meter prevents lock up due to contamination or freeze-ups.

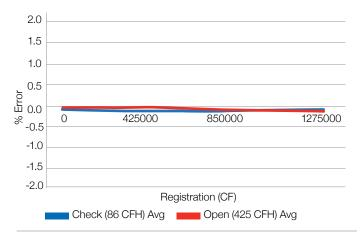
## % ERROR VS FLOW RATE



Flow Rate Definitions	
Low Flow Cutoff Setpoint	0.176 CFH (5 L/H)
Pilot Flow	1 CFH (0.028 m³/h)
Qmin	10 CFH (0.28 m <sup>3</sup> /h)
Qt	30 CFH (0.85 m <sup>3</sup> /h)
Qmax	650 CFH (18.4 m³/h)
Qr	750 CFH (21.2 m <sup>3</sup> /h)

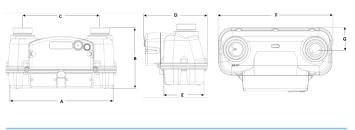
The accuracy of the Intelis 425 Gas Meter is Class 1. Specifically, this is +/- 1% from 30-650 CFH from 19°F/-7.2°C to +131°F/55°C. In addition, it achieves +/- 0.5% accuracy at room temperature. Graph is not to scale.

## **ACCELERATED LIFE TEST**



The accelerated life test of the Intelis 425 Gas Meter is stable and the Open (425 CFH) and Check (86 CFH) track tightly.

# **DIMENSIONS (8 1/4" CENTER-TO-CENTER HUB)**



	Α	В	С	D	E	F	G
inches	11.07	6.5	8.25	6.66	4.19	11.81	2.24
mm	281.22	165.13	209.55	169.61	106.36	299.97	56.99

30LT dimensions shown.

PACKAGING	Meters per layer	Layer per pallet	Meters per pallet	Pallet dimensions (inches) LxWxH	Total pallet weight (lbs) estimate	FTL (full truck load) # pallets	FTL total meters
4 pack	24	5	120	50 x 46 x 46	958	40	4800
Bulk pack	21	6	126	48 x 40 x 44	944	40	5040

## **SPECIFICATIONS**

General Specifications		Badging	Standard aluminum manufacturing and optional customer badge		
Meter Capacity	600 CFH at ½" water column 16.99 m³/h at 0.125 kPa	Test Pulse Weight	0.10CF, 0.25CF, 0.50CF, 1.0CF, 10dm <sup>3</sup> ,		
Measurement Principle	asurement Principle Ultrasonic time of flight		(volume per pulse) 50dm³, 3.0dm³  Designed in compliance with ANSI B109.6		
Accuracy - metrology  Accuracy - pressure	Class 1 and ±0.5% at room temperature +/- 1% full scale from -13°F to +131°F	Standards	and Measurement Canada PS-G-06, and applicable requirements in ANSI B109.2.		
	(-25°C to +55°C)	Intrinsically Safe	Highest rating of UL Class I, Division 1 per UL 913		
Meter Type	Temperature compensated (TC) or non-temperature compensated (NTC)	Component Materials			
Hub Center-to-Center	8-1/4" (209.55 mm) or 6" (152.4 mm)	UMU (ultrasonic	PBT + PC (Polybutylene terephthalate + Polycarbonate)		
Hub Size Options	For 8-1/4" hub center-to center variant:	measuring unit)			
	- 20LT	Valve Plastics	PBT (Polybutylene terephthalate)		
	- 30LT - 45LT	Inlet & Outlet Tubes	POM (Polyoxymethylene)		
	- #4 Sprague	Operating Temperature Ratings			
	For 6" hub center to center variant:  - 10LT	Measurement	-30°F (-34°C) to +131°F (55°C)		
	- 20LT	Valve	-13°F (-25°C) to +131°F (55°C)		
	- 30LT	RF Communications	-40°F (-40°C) to +158°F (70°C)		
	<ul><li>1A/Standard</li><li>1-1/4" NPT (1" Pittsburgh)</li></ul>	LCD	-40°F (-40°C) to +185°F (85°C)**		
- 1" BS746		Storage Temperature Rating			
Meter MAOP	10 PSIG (69 kPa)	Measurement/Valve/RF	-40°F (-40°C) to +158°F (70°C)		
Valve	Actuated swing valve, meets or exceeds EN16314 Section 7.13.4.5 and 7.13.4.8 (2013)	Software			
LCD Displayed Units	CCF (100 x cubic feet) or cubic meter	Minimum Software	Field Collection System (FCS) 4.5.3		
LCD Resolution	4 or 5 digits to the left of the decimal and 3 or 4 digits to the right of the decimal	Required for OpenWay Riva***	with Itron Mobile 3.3 Field Deployment Manager (FDM) Tools 5.0.0.63 (not supported in Gen5 network mode) Field Tools 2.4.1474 Itron Security Manager (ISM) 3.6 (for network mode) and 4.6 (for mobile mode) OpenWay® Collection Manager (OWCM) 5.7 Temetra™/Temetra™ Mobile 1.15		
Case	Aluminum case with ASA 49 gray powder coat finish				
Weight	6.95 lbs (3.15 kg)				
Gas Type	Natural Gas Type H, E, L (per EN 437) Reference gases G20, G21, G23, G25, G26, G27				
	Up to 20% Hydrogen-compatible*	Minimum Software	Gen™3, 4, 5 CPD hardware running UtilOS®		
Battery Information	4 Lithium Manganese Dioxide (LiMnO2) 'A' cell batteries, replaceable	Required for Gen5 (Coming soon)	5.6 and UtilityIQ® 5.2 FCS 4.6.1 with Itron Mobile 3.6		
Battery Life	· · · · · · · · · · · · · · · · · · ·		ISM 4.2 (for network mode) and 4.6 (for mobile mode)		
			Field Tools TBD Temetra/Temetra Mobile 1.15		

# **RELATED DOCUMENTS**

- » Intelis™ Gas Meter Technical Reference Guide (815-0119-00)
- » Intelis™ Gas Meter Proving and Setup Guide (815-0154-00)
- » Intelis™ Gas Meter Ordering Guide (815-0335-00)
- » Field Deployment Manager (FDM) Mobile Application Guide



Join us in creating a more resourceful world. To learn more visit itron.com

While Itron strives to make the content of its marketing materials as timely and accurate as possible, Itron makes no claims, promises, or guarantees about the accuracy, completeness, or adequacy of, and expressly disclaims liability for errors and omissions in, such materials. No warranty of any kind, implied, expressed, or statutory, including but not limited to the warranties of non-infringement of third party rights, title, merchantability, and fitness for a particular purpose, is given with respect to the content of these marketing materials. © Copyright 2023 Itron. All rights reserved. 102015SP-04 11/23

## **CORPORATE HQ**

2111 North Molter Road Liberty Lake, WA 99019 USA

**Phone:** 1.800.635.5461 Fax: 1.509.891.3355

<sup>\*</sup> Refer to Intelis™ Gas Meter Technical Reference Guide (815-0119-00) for details.
\*\* Electro-optical characteristic and optical performance is affected during high-temperature operation (approximately 176°F/80°C to 185°F/85°C) and low-temperature operation (approximately -22°F/-30°C to -40°F/-40°C). Performance recovers under normal temperature range.

\*\*\* Refer to the OpenWay® Riva™ System Upgrade GSR 5.0 (TDC-8011) for OpenWay Riva network required software.